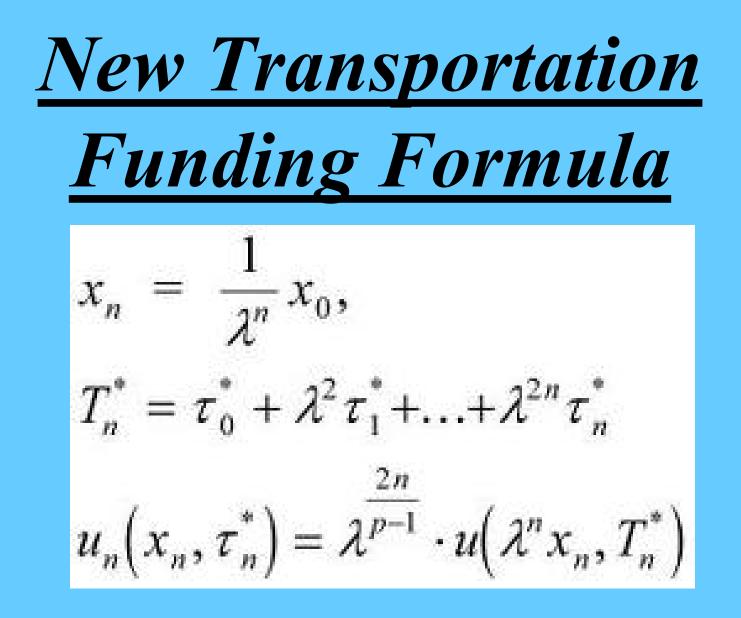
### **Transportation Funding**



### Jerry Lassiter

Financial Administrator Alabama State Department of Education Office of Supporting Programs Pupil Transportation Section





## **Allocation Components**

## **Operations**



### Fleet Renewal





**Qualifying Buses Salaried Positions** Coding **Benefits** Fuel **Operational Costs** 



## Qualifying Buses

- Morning and Afternoon Route Buses
- Midday Route Buses
- 20% Spare Allowance
  - Lift Equipped Buses



- Non-Lift Equipped Buses

### **SALARIED POSITIONS**

- Positions earned based on size of operation
- # of Bus Drivers based on efficient routing
- Salary amounts from LEAPS
  - Amounts determined by individual system salary schedule
  - Maximum salary applied
  - Minimums for unfilled positions
- % of positions earned for small operations
- Function and object code usage will be limited
- Flexibility with positions
- Applies to Contract Systems

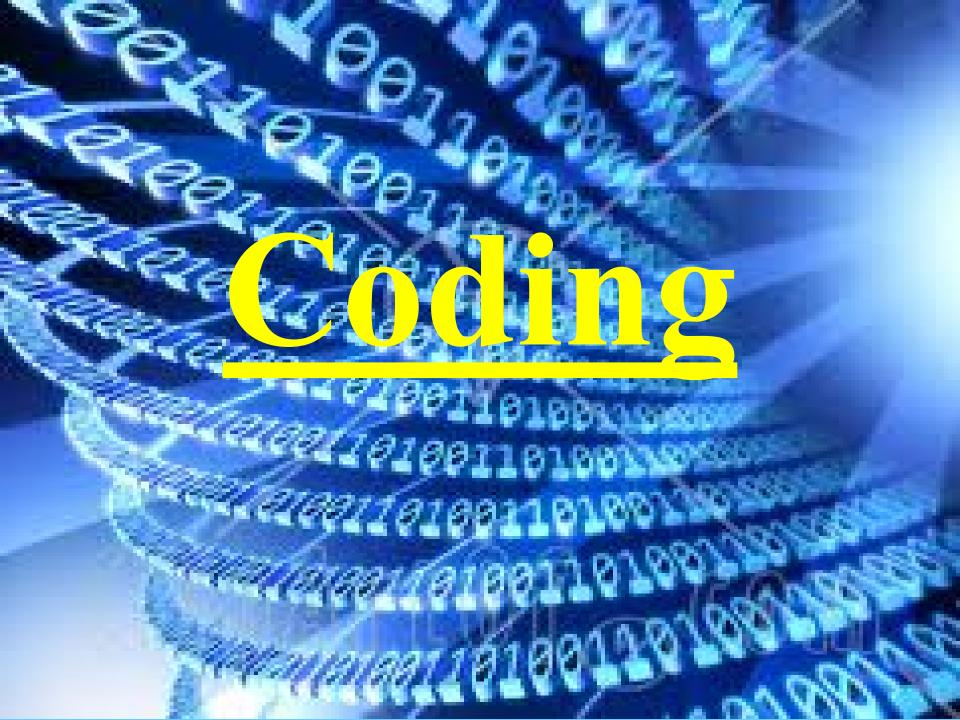


#### **Positions Funded w / Salaries**

<u>FY 2020</u>

\* Proportional allocation for systems earning less than one position. Required Position, non-flexible.

	кеци			
POSITION	RATIO	ADDITIONAL	MINIMUM	MAXIMUM
<u>Supervisor</u>	1/40*	No additional	\$57,214	\$95,198
Secretary	1/40*	Second@100; additional every 100	\$29,639	\$44,832
Assistant	1/200	Additional every 200	\$72,725	\$92,209
Supervisor				
<u>Mechanic</u>	1/22*	1@22, 2@33; additional every 22	\$35,843	\$50,568
Shop Foreman	1/55	1@55; additional every 88	\$44,537	\$62,570
Parts Specialist	1/100	Additional every 250	\$32,536	\$46,590
Shop Assistant	1/22*	1@22, 2@33, 3@55, 4@77,	\$23,921	\$37,900
		additional every 88		
Route	1/75	Additional every 100	\$41,068	\$68,617
Specialist				
Bus Driver	1/1	N/A (Midday: \$50.00 X 180 days X # of buses)	\$13,283	\$17,480
Utility Worker	1/40*	Additional every 40	\$12,457	\$16,188
Bus Aide	IEP	Not Funded	\$0	\$0
Nurse	IEP	Not Funded	\$0	\$0



#### **Route Report LEAPS Crosswalk**

<u>ROUTE TYPE</u>	ABBREVIATION	FUNCTION CODE	FUNDED (Y/N)
Regular Route	RR	4120	Y
Regular Route with Aide	RA	4120	Y (Aides-No)
Natural Disaster	ND	4121	Y
Special Needs	SN	4130	Y
Special Needs with Aide	SA	4130	Y (Aides-No)
Transition to Work	TW	4131	N
Transition to Work with Aide	ТА	4131	N (Aides-No)
Special Needs Midday	SM	4132	Y
Special Needs Midday with Aide	MA	4132	Y (Aides-No)
<u>Technical School</u>	TS	4140	Ŷ
<u>Midday</u>	MD	4141	Ŷ
Choice Transportation/AAA	СТ	4180	Ŷ
Head Start	HS	4181	N
Preschool Home	РН	4182	N (Aides-No)
Alternative School	AS	4183	Y
Magnet School	MS	4184	Ŷ
Magnet Home	МН	4185	N
Preschool	PS	4186	Y (Aides-No)
Alternative Home	AH	4187	N
Extended Day/Summer School	ED	4188	N
Homeless Transportation	НТ	4189	N

#### Function Code/Object Code Table for Transportation Funding

The table below will detail out the edit checks. The object code(s) listed under each function code are the only ones allowed. Incorrect coding can result in a loss of transportation funding.


Function Codes	4110	4120	4121	4130	4131	4132	4140	4141	4170	4180	4181	4182	4183	4184	4185	4186	4187	4188	4189
	054	103	161	103	103	103	161	161	115	161	103	103	161	161	161	103	161	161	161
Object	099	121	167	121	121	121	167	167	151	167	121	121	167	167	167	121	167	167	167
Codes	113	131		131	131	131			158		131	131				131			
	117	161		161	161	161			159		161	161				161			
	139	167		167	167	167			168		167	167				167			
	141	168		168	168	168			173		168	168				168			
	168	169																	



## Social Security - 6.2% Medicare - 1.45% Retirement - 12.43% U. C. - .125%

#### PEEHIP (\$800 x 12 mo. x Positions Earned) Leave – 7 Days Per Position Earned @ \$50 / Day







Fuel

## Route Report Mileage Route Report MPG Projected Cost of Fuel (AAA)











#### - Amount per bus will be calculated

#### - Multiplied by number of qualifying buses





Number of Qualifying Buses (Route Report)

Ten years or less in age Qualifying Route Types Invoice Date & On Order Buses

Amount Earned Per Qualifying Bus Based on average price of a bus divided by 10

<u>Bus Financing Must Be State Approved</u> for Systems Lacking a 1-Month Operating Balance



**NOT ALLOWED** 

#### **RETIRED PERSONNEL & TEACHERS**

#### VACANCIES

## SALARY SCHEDULE CODING HOURS WORKED

**MULTIPLE POSITION CODING** 



#### **MORNING/AFTERNOON & MIDDAY**

11-5-4120-161-8410-1310-0-8410-0000 \$ 14,000 1.00

11-5-4140-161-8410-1310-0-3800-0000 \$ 5,000 1.00



#### **MORNING/AFTERNOON ONLY**

11-5-4120-161-8410-1310-0-8410-0000 \$ 11,200 0.80

11-5-4183-161-8410-1310-0-1700-0000 \$ 2,800 0.20



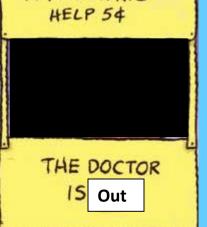
#### **MIDDAY ONLY**

- 11-5-4140-161-8410-1310-0-3800-0000 \$ 2,500 0.50
- 11-5-4132-161-8410-1310-0-2900-0000 \$ 2,500 0.50





Extracurricular



.

PSYCHIATRIC

## Rate: \$1.25 8995 + 8996 = 391 8997

## **Summer Food Service Program**

AAA & Charter Schools

#### **OPERATIONS ALLOCATION FY 2019** 79.1% 80.1% **FY 2020** FUEL \$3.23 **FY 2019** \$3.42 **FY 2020** \$2.27 **Current Price**

**New State Fuel Tax** 

#### **FLEET RENEWAL ALLOCATION**

FY 2019 – ETF \$7,10

**QUALIFYING BUSES** 

FY 2020 – ETF

\$7,109 PER BUS 5,707 \$8,326 PER BUS 5,655

**QUALIFYING BUSES** 

#### **ETF ADVANCEMENT & TECHNOLOGY FUND**

- \$198,716,398 FY 2019
- Rolling Reserve and Budget Stabilization Act
- Repairs or Deferred Maintenance
- Insuring Facilities
- Purchase of Education Technology & Equipment
- Classroom Instructional Support (Library Enhancement, Classroom Materials & Supplies, Professional Development, and Technology)
- Transportation (and Fleet Renewal)
- School Security Measures (Part of a System-wide Plan)
- Non-recurring Expenses
- State Superintendent Approval Required

# Questions?

